Description CSPT13A03-4.0F:

Chinasound SMD Piezo Transducer 12.8(<13mm) length, type A(=12.8 mm width,2.5mm height), 3Vp-p rated voltage - 4.0KHz resonant frequency, lead Free reflowing solderable and RoHS compliant

Picture

• • • C

Spe

		040
		100Hz 200 300 400 500 600 800 1KHz 2K 3k 4K 5K 6K 7K 8K 10K
Specification		
Operating Voltage		20 Vp-p max.
Operating Frequency		4000+/-500Hz
Typical Sound Output		75dB min. at 3Vp-p 10cm 4KHz 25 °C
Rated Current		1mA at 3Vp-p
Capacitance		15000+/-30% pF at 100Hz 1Vrms
Operating Temperature		-40 °C to +105 °C
Storage Temperature		-40 °C to +120 °C
Termination	Description	2 soldering pads, Sn plated Brass
Construction Materials	Case	Plastic, LCP Vectra E130i
	Diaphragm	Ni Alloy Disc N42
Weight (Typical)		0.9g
Reliability	*Life Test	At 3 Vp-p, 1 minutes ON 1 minutes OFF in room temperature continuously for 1000 hours
	*High Temperature	No function at +120+/-2 °C for 240 hours; Function at +105+/-2 °C for 240 hours
	*Low Temperature	No function at -40+/-2 °C for 240 hours; Function at -40+/-2 °C for 240 hours
	*Humidity	+40+/-2 °C, 95+/-25%RH, 240 hours
	*Thermal Shock	-30+/-2 °C 0.5 hr ® +25+/-2 °C 0.25 hr ® +105+/-2 °C 0.5 hr ® +25+/-2 °C 0.25 hr. Temperatur Go up or Drop time is 0.5 hr. 3 hrs per 1 cycle. Total is 5 cycles
	*Vibration	1.5mm with 10 to 50Hz of vibration frequency to each of 3 perpendicular directions for 2 hours
	*Shock	980m/s ² (=100g) shock for each mutually perpendicular directions, half sine wave, 3 time each
	*Drop Test	Dropped naturally from 750mm height onto the surface of 10mm wooden board. 2 directions upper and side of the part are applied
	*Soldering Heat Resistance	Samples put through reflowing soldering oven 2 twice
	**Solderability	Samples put on PCB with solder paste through reflowing soldering oven 1 times
Warranty		For a period of one (1) year from date of manufacture under normal operations

Warranty

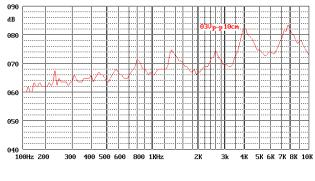
*All specifications must be satisfied after the test (Recovery:2 to 4 hrs of recovery under the standard condition after the removal from test chamber). **90% min. soldering pads shall be with solder.(except the edge of pad)

Dimensions (Unit:mm)

RoHS compliant

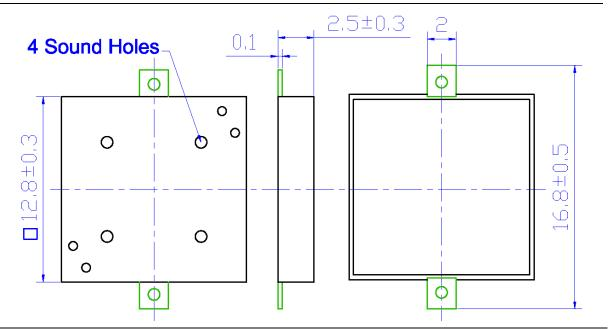
- Reliable Solid State Piezoelectric Technology
- Corrosion Resistance Diaphragm
- Flame Retardant Plastic
- Tape and reel packaging for auto mounting

Frequency Response Curve



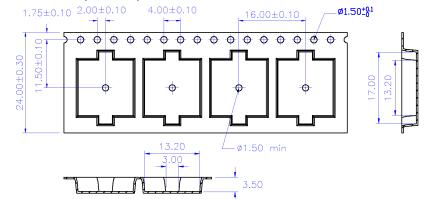
ChinaSound

ISO9001 certified





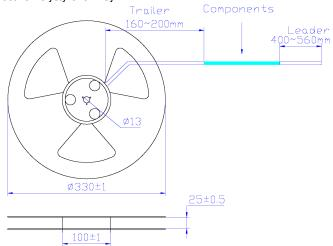




NOTE:

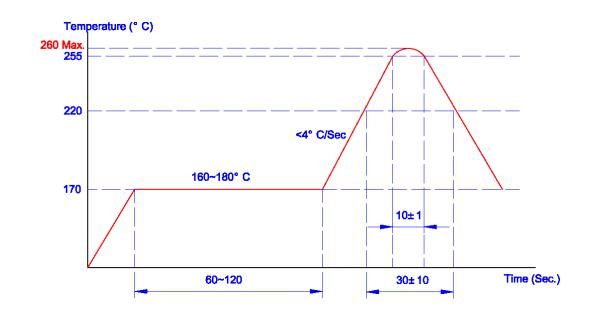
1.10 sprocket hole pitch cumulative tolerance +/-0.20mm.

- 2.Carrier camber not to exceed 1 mm in 250 mm.
- 3. All dimensions meet EIA-481-2-A requirements.
- 4. Thickness: 0.40+/-0.05 mm.
- 5. Component loaded per 13" reel: 1000 pcs.
- 6. Material : Black Conductive Polystyrene Alloy



Recommend Reflowing Profile





All specifications are subject to change without notice

Chinasound