

ALS-PDIC17-77B/TR8

Features

- Close responsively to the human eye spectrum
- · Light to Current, analog output
- · Good output linearity across wide illumination range
- · Low sensitivity variation across various light sources
- Operating temperature performance, -40°C to 85°C
- · Wide supply voltage range, 1.8V to 5.5V
- Size: 1.6mm(L)*1.6mm(W)*0.55mm(H)
- · RoHS compliant, Pb Free and halogen free package

Description

The ALS-PDIC17-77B/TR8 is consisting of a photodiode and a current amplification IC. EVERLIGHT ALS series product is a good effective solution to the power saving of display backlighting of mobile appliances, such as the mobile phones, NB and PDAs. Due to the high rejection ratio of infrared radiation, the spectral response of the ambient light sensor is close to that of human eyes.

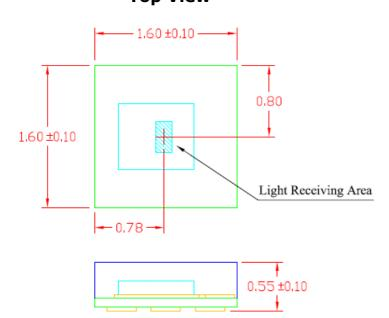
Applications

- Detection of ambient light to control display backlighting
 Mobile devices mobile phones, PDAs
 Computing device TFT LCD monitor for Notebook computer
 Consumer device TFT LCD TV, Plasma TV, Video camera, Digital camera, Toys
- · Automatic residential and commercial management
- · Automatic contrast enhancement for electronic signboard
- · Ambient light monitoring device for daylight and artificial light
 - Street light, CCD/CCTV

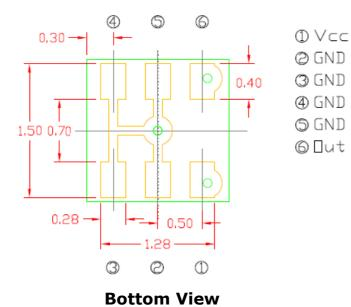


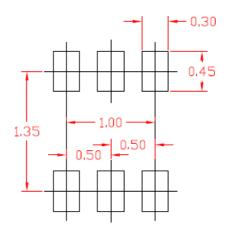
Package Dimensions

Top View



Recommanded soldering pattern





Unit: mm



Absolute Maximum Ratings (Ta=25°C)

Parameter	Symbol	Rating	Unit
Supply Voltage	Vcc	-0.5~6.0	V
Output Voltage	Vo	0 ~ Vcc-0.8	V
Output Photo Current	I _{PH}	0 ~ 5	mA
Operating Temperature Range	Topr	-40 ~ +85	°C
Storage Temperature Range	Tstg	-40 ~ +100	°C
Soldering Temperature Range [Note1]	T_{sol}	260	°C

Note1: For detail reflow time and the recommended temperature profile, please refer to page 9.

Recommended Operating Conditions (Ta=25°C)

Parameter	Symbol	Min.	Max.	Unit
Operating Temperature	Topr	-40	+85	°C
Supply Voltage	Vcc	1.8	5.5	V



ALS-PDIC17-77B/TR8

Electrical and Optical Characteristics (Ta=25°C)

Parameter		Symbol	Min.	Тур.	Max.	Unit	Test Condition
Supply Current		Icc	_	480	950	μΑ	Vcc = 3V, $Ev = 1000LuxR_L = 1k\Omega [Note2]$
Dark Curre	ent	I _D	_	_	100	nA	Vcc=3V Ev= 0Lux
Light Current		I _{PH1}	3.2	4	4.8	μA	Vcc=3V; Ev=10Lux [Note1] [Fig.2]
		I _{PH2}	32	40	48	μΑ	Vcc=3V; Ev= 100Lux [Note1] [Fig.2]
		I _{PH3}		48	82	μΑ	Vcc=3V; Ev= 100Lux [Note2] [Fig.2]
		I _{PH4}	_	400	480	μΑ	Vcc=3V; Ev=1000Lux [Note1] [Fig.2]
Photocurrent Ratio		I _{PH3} / I _{PH2}		1.2	1.7		
Saturation Output Voltage		Vo	2.20	2.35	_	V	$V_{\text{CC}=3V}$; Ev= 100Lx, R_{L} =150K Ω [Fig.3]
Peak Sensitivity Wavelength		λρ		600	_	nm	
Switching Time	Rise Time	tr		11	1000	μs	
	Fall Time	tf		400	2000	μs	$V_{cc=3}V,R_{L}=5k\Omega$
	Delay Time	td	_	250	_	μs	2-9-1
	Storage Time	ts	_	35	_	μs	

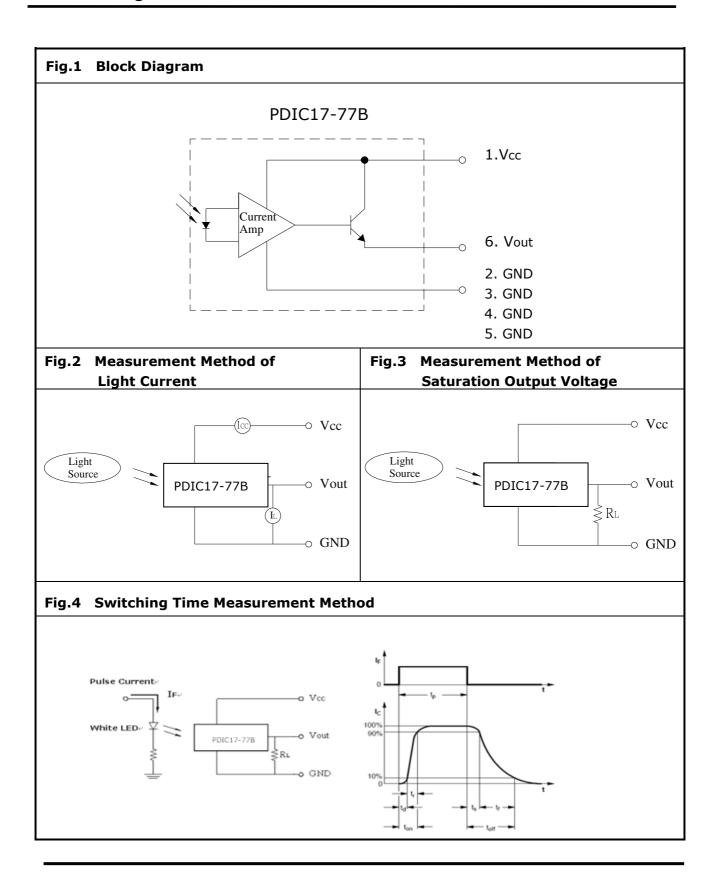
Note:

^{1.} White Fluorescent light (Color Temperature = 6500K) is used as light source. However, White LED is substituted in mass production.

^{2.} Illuminance by CIE standard illuminant-A / 2856K, incandescent lamp

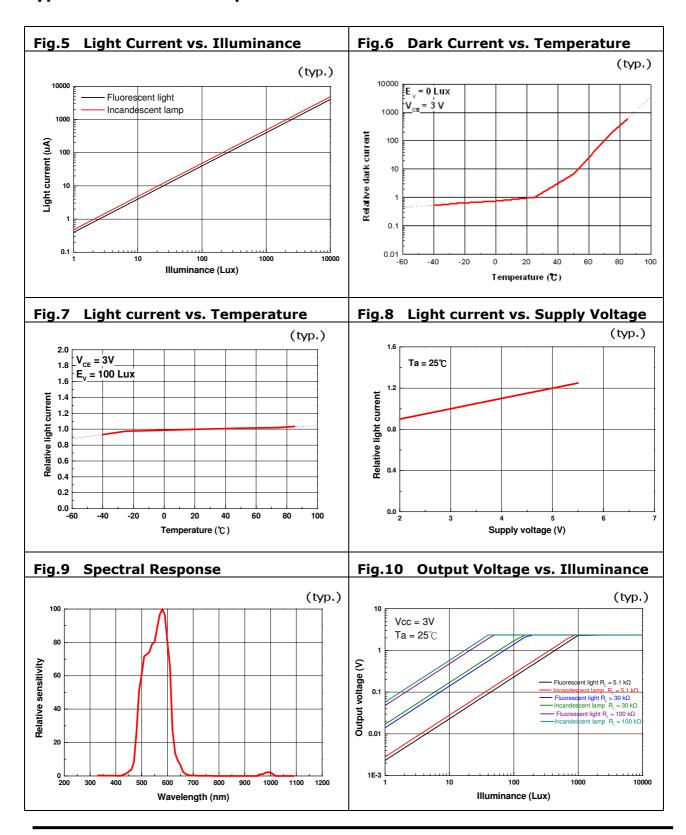


ALS-PDIC17-77B/TR8



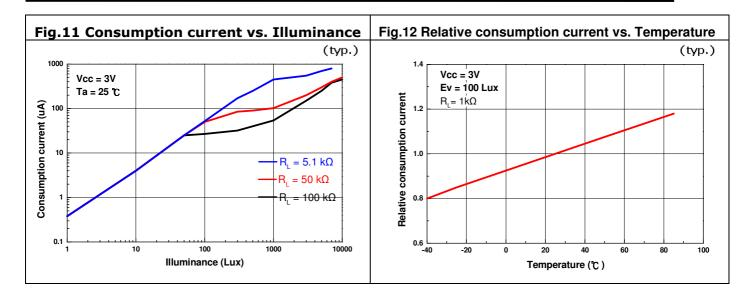


Typical Electrical and Optical Characteristics Curves



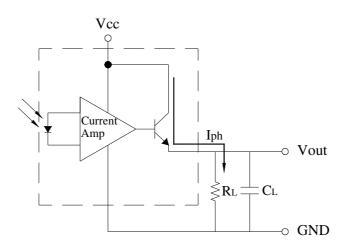


ALS-PDIC17-77B/TR8





Converting Photocurrent to Voltage



Note:

- 1. The output voltage (Vout) is the product of photocurrent (IPH) and loading resistor (RL)
- 2. A right loading resistor shall be chosen to meet the requirement of maximum ambient light, and output saturation voltage:

$$Vout(max.) = Iout(max.) \times RL \le Vout(saturation) = Vcc - 0.8V$$

3. To avoid 60Hz ripple from fluorescent lamps, we suggest that the time constant must be greater than 0.5 second:

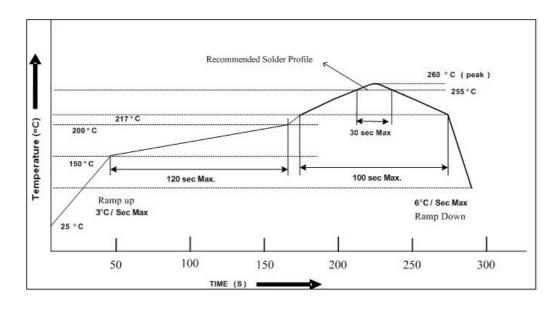
$$R_L \times C_L \ge 0.5$$
 (empirical data)



Recommended method of storage

- 1. Do not open moisture proof bag before devices are ready to use.
- 2. Shelf life in sealed bag from the bag seal date:
 - 18 months at $10 \, \text{℃} \sim 30 \, \text{\textdegree}$ and $< 90 \, \text{\o}$ RH.
- 3. After opening the package, the devices must be stored at $10 \,^{\circ}\text{C} \,^{\sim} 30 \,^{\circ}\text{C}$ and $\leq 60 \,^{\circ}\text{RH}$, and used within 1 year (floor life).
- 4. If the moisture absorbent material (desiccant material) has faded or unopened bag has exceeded the shelf life or devices (out of bag) have exceeded the floor life, baking treatment is required.
- 5. If baking is required, refer to IPC/JEDEC J-STD-033 for bake procedure or recommend the following conditions:
 - 192 hours at $40 \,^{\circ}\text{C} + 5/-0 \,^{\circ}\text{C}$ and $< 5 \,^{\circ}\text{RH}$ (reeled/tubed/loose units) or 96 hours at $60 \,^{\circ}\text{C} \pm 5 \,^{\circ}\text{C}$ and $< 5 \,^{\circ}\text{RH}$ (reeled/tubed/loose units) or 24 hours at $125 \,^{\circ}\text{C} \pm 5 \,^{\circ}\text{C}$, not suitable for reel or tubes.

Recommended Solder Profile



Notice:

- (1) Reflow soldering should not be done more than two times.
- (2) When soldering, do not put stress on the devices during heating.
- (3) After soldering, do not warp the circuit board.



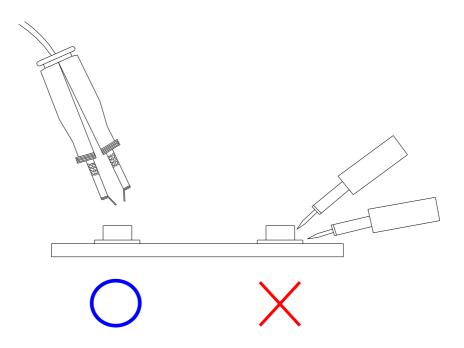
ALS-PDIC17-77B/TR8

Soldering Iron

Each terminal is to go to the tip of soldering iron temperature less than 350° for 3 seconds within once in less than the soldering iron capacity 25W. Leave two seconds and more intervals, and do soldering of each terminal. Be careful because the damage of the product is often started at the time of the hand solder.

Repairing

Repair should not be done after the device have been soldered. When repairing is unavoidable, a double-head soldering iron should be used (as below figure). It should be confirmed beforehand whether the characteristics of the device will or will not be damaged by repairing.

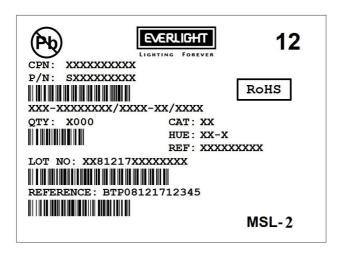




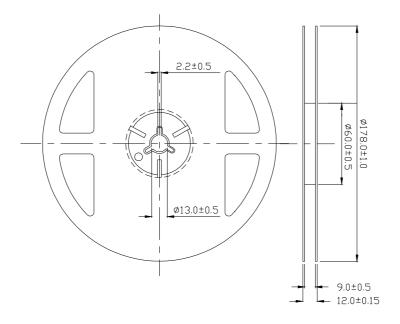
Packing Quantity Specification

3000 PCS/ 1 Reel

Label Format



Reel Dimensions

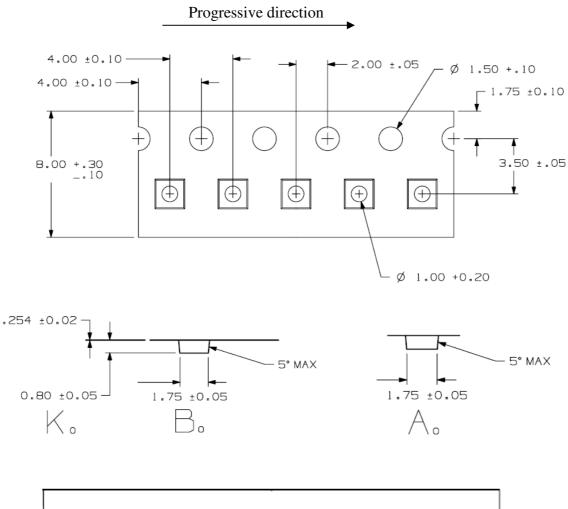


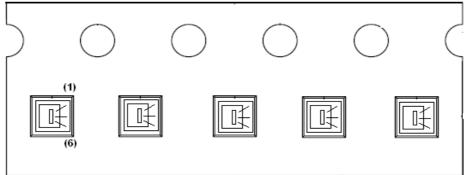
Unit: mm

Tolerance: ±0.1mm



Tape Dimensions







ALS-PDIC17-77B/TR8

Note:

- 1. Above specification may be changed without notice. EVERLIGHT will reserve authority on material change for above specification.
- 2. When using this product, please observe the absolute maximum ratings and the instructions for using outlined in these specification sheets. EVERLIGHT assumes no responsibility for any damage resulting from use of the product which does not comply with the absolute maximum ratings and the instructions included in these specification sheets.
- 3. These specification sheets include materials protected under copyright of EVERLIGHT corporation. Please don't reproduce or cause anyone to reproduce them without EVERLIGHT's consent.